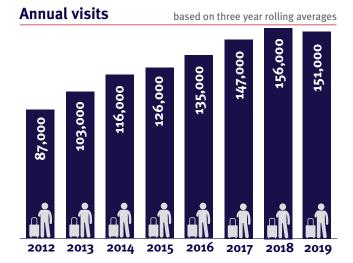
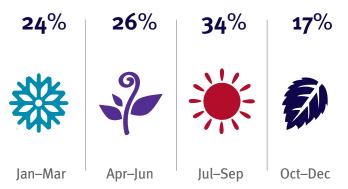
# **Argentina**

### Inbound tourism overview

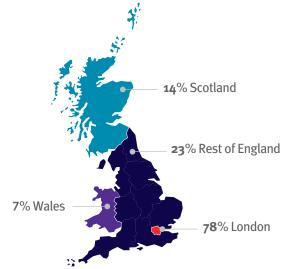


#48 Global ranking for inbound visits to the UK in 2019

Seasonal spread of travel (2017-2019)



### Regional spread of travel (2017-2019)

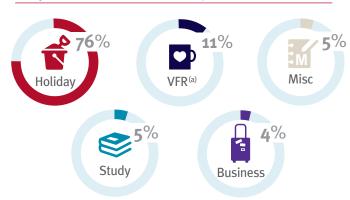


Percentages may not total 100% as single visit may include multiple regions.

## Annual visitor spend based on three year rolling averages 2017-2019 average spend per visit £919 2012 2013 2014 2015 2016 2017 2018 2019

Global ranking for inbound spend in the UK in 2019

Purpose of travel (2017-2019)



**Departure & destination airports\*** (2019)



**Average flight seats** per week\* (2019)

4,201

Average length of stay (2017-2019)



(a) Visit friends and/or relatives.

VisitBritain - NYC 1 Dag Hammarskjöld Plaza 885 Second Avenue, 28th Floor New York, NY 10017

@VisitBritain

CoveGreatBritain

@LoveGreatBritain #LoveGreatBritain

Consumer website: visitbritain.com Corporate website: visitbritain.org Image library: visitbritainimages.com Trade website: visitbritain.com/trade Media centre: media.visitbritain.com/us

